



Produced by the Office of Academic Affairs Printed November 2020

Fast Facts was compiled with the help of the following offices:

- · Institutional Research and Planning
- · Office of Administration and Planning
- Office of Advancement
- Office of Business and Finance (FY2021 Financial Plan)
- Office of Distance Education and eLearning
- Office of Government Affairs
- · Office of the President
- · Office of Research
- Office of Student Academic Success (Highlights of Fifteenth Day Enrollment for the Autumn Term 2020, Enrollment Report 2020)
- · Office of Student Life
- Student Financial Aid
- University Archives



Contents

Responding to the COVID-19 pandemic	/
University overview	9
Our students	10
Our campuses	11
Affordability	13
Excellence and impact	14-15
Enrollment	17-19
Undergraduate enrollment, Columbus	18
Graduate professional enrollment	18
Graduate enrollment, Columbus	19
Freshman profile, Columbus	20
Enrollment by state, country	20
Distance education	21
Costs for incoming freshmen	22
Costs for graduate students	23
Student debt	23
Institutional aid awarded to students	23
Research expenditures/awards	25
Faculty recognition	25
University employees, by area	26
Degrees granted	26
FY21 consolidated operating plan	27
Student life highlights	28
Ohio State historical timeline	30
Notable Buckeyes	32
Index	34




Responding to the COVID-19 pandemic

Ohio State responded quickly to the coronavirus outbreak in March 2020 by suspending in-person classes and swiftly transitioning 12,165 course sections to distance learning for the remainder of spring semester. Summer term was also delivered online before campuses reopened for in-person instruction in autumn 2020. In both the academic enterprise and Wexner Medical Center, Ohio State has been a national and state leader in its COVID-19 response by:

- Creating the Safe and Healthy Buckeyes website, which provides an up-to-date resource on the university's COVID response.
- Partnering with the state Department of Health to expand and accelerate statewide public health efforts, including testing, contact tracing, and modeling the spread of the virus.
- Bringing together the Infectious Diseases Institute, the College of Public Health and other units to create Ohio State's COVID Connect Hub, making the university's expertise available to public officials.
- Implementing broad surveillance testing of the Ohio State community to limit the spread of the virus and inform decisions about quarantine and isolation, allowing for a safe return to campus. In October 2020, the university began transitioning to an on-campus lab to process results more quickly and affordably.
- Utilizing in person, online and blended teaching to reopen Ohio State campuses safely in August 2020. Nearly half of all course sections were taught online, about 30% were in person and 20% included both in person and online elements. Courses will be in-person, online and blended in spring semester.
- Awarding \$19 million to 17,000 students through the Together as Buckeyes emergency grant program, funded by the federal Coronavirus Aid, Relief and Economic Security (CARES) Act and institutional grants. As of October, grants averaged \$1,130 per student.

Ohio State's efforts to assist students, fund research, test members of the university community, treat patients and provide personal protective equipment were supported by nearly \$556 million in COVID-19 relief funding from government partners.



University overview

* Denotes record

Leadership

Kristina M. Johnson became the 16th president of The Ohio State University in September 2020. Bruce A. McPheron is the university's executive vice president and provost. Harold L. Paz is executive vice president and chancellor for health affairs, and the chief executive officer of the Wexner Medical Center. "Grace" Jinliu Wang will join the university in December 2020 to fill the newly created post of executive vice president for research, innovation and knowledge enterprise.

The Board of Trustees provides fiduciary and strategic oversight of the university; 17 of its possible 20 members are appointed by the governor. **Gary R. Heminger** is the board's chair.

Comprehensiveness

Ohio State has 15 colleges, including seven in health sciences. There are more than 200 undergraduate majors and nearly 300 degree progams at the master's, doctoral and professional levels.

Economic impact

Ohio State generates \$15.2 billion annually in economic impact for the state of Ohio, which equates to more than \$1.735 million in economic impact every hour. An independent analysis found that Ohio State's research enterprise, medical complex, construction projects, sporting events and status as Ohio's fourth-largest employer combined in FY2018 to support more than 123,000 jobs across Ohio. To put that in context, one in every 57 jobs in the state was directly or indirectly supported or sustained by the university. The analysis estimated that the Columbus campus alone generated \$7 billion in economic benefits, supporting 67,244 jobs and stimulating \$348.8 million in state and local tax revenue. The Wexner Medical Center generated \$7.3 billion and directly supported almost 22,000 full- and part-time jobs.

Our students

* Denotes record

Enrollment

Total unversity enrollment for autumn semester 2020 is 67,957, of which 61,369 students attend the Columbus campus and 6,588 attend the regional campuses. There are 53,557 undergraduates, 11,110 graduate students and 3,290 professional students.

Diversity*

A record 16,246 minority students are enrolled across all levels and all campuses in 2020, up 9.4% from 2019. This includes record numbers of African American. Asian and Latinx students.

Graduation*

The four- and six-year graduation rates for 2020 are record highs of 68.7% and 87%, respectively. The four-year graduation rate is more than 10 percentage points higher than it was in 2015, when it was 58.5%. The six-year rate was 83.1%. ... Education Trust has ranked Ohio State among the top five universities for improving both overall graduation rates and the graduation rates of underrepresented minority students. ... The 2020 spring commencement, the first virtual commencement in Ohio State's history, awarded a record 12,967 degrees and certificates.

Freshman class*

The autumn semester freshman class (Columbus campus) is the largest in university history at 8,602 and includes a record number of minority students, 2,086, an increase of 7.7% from 2019.

First-year retention

Ohio State's first-year retention rate (Columbus campus) was 93.9%, well above the national average for four-year colleges and universities. Among underrepresented minority student groups, 94% of African Americans returned for a second year as did 90.3% of Latinx students.

Our campuses


Physical presence

Ohio State consists of a selective admissions campus in Columbus; four open-access regional campuses in Lima, Mansfield, Marion and Newark; and the Agricultural Technical Institute on the CFAES Wooster campus. Ohio State University Extension offices are in all 88 Ohio counties, and numerous farms and research facilities are located throughout the state. On the Columbus campus alone, there are more than 100,000 students, faculty and staff utilizing more than 630 buildings on 1,600 acres.

Capital planning

The university will invest nearly \$4 billion over five years to enhance the campus' physical footprint, as guided by Framework 2.0, a long-term planning vision. Investments are being made across the university to support advancements in teaching, learning, research and patient care. Major projects include:

- The West Campus Innovation District. Among the first projects are the Interdisciplinary Research Facility, the Energy Advancement and Innovation Center and the Wexner Medical Center Outpatient Care West Campus facility, which will include central Ohio's first proton therapy treatment facility in partnership with Nationwide Children's Hospital.
- A new Wexner Medical Center Inpatient Hospital, the largest single facilities project ever undertaken at Ohio State, with up to 820 beds in private-room settings.
- The Arts District, which includes the Timashev Family Music Building — a new home for the School of Music — and a new building for the Department of Theatre, Film, and Media Arts
- The Interdisciplinary Health Sciences Center, which will create a collaborative campus for interprofessional education.
- Outpatient care facilities for the Wexner Medical Center in Dublin and near New Albany.



Affordability

Affordability comparisons

Among Ohio's six public four-year universities with selective admissions — a list that includes Miami, Ohio, Bowling Green, Cincinnati and Kent State — Ohio State ranks highest in academic reputation and has the second-most affordable resident tuition and fees at \$11,518. In the Big Ten, Ohio State is more affordable than seven of 14 universities.

Tuition guarantee

The Ohio State Tuition Guarantee holds tuition, mandatory fees, housing and dining rates flat for four academic years for Ohio residents who are incoming first-year undergraduate students at each of Ohio State's campuses. Tuition and fees for new first-year Ohio students (Columbus) total \$11,518 in 2020-21.

Financial aid

Ohio State expects to distribute \$430.9 million of financial aid, excluding graduate fee authorizations, to students in FY2021. The total includes \$14.6 million for the Buckeye Opportunity Program, which covers the full cost of tuition for Pell-eligible Ohio students after accounting for existing federal, state, and institutional aid. In addition, \$25 million will be directed into the President's Affordability Grant program to support more than 15,000 low- and moderate-income students from Ohio.

Textbook affordability

Over the past five years, the university's textbook affordability initiative (Affordable Learning Exchange, or ALX) has worked with faculty to replace traditional commercial textbooks with high-quality affordable options. To date, ALX has funded 105 faculty projects, saving students \$12 million. Separately, CarmenBooks courseware and digital textbooks, which are used in 333 courses by more 80,000 students, have saved students \$5.5 million.

Excellence and impact

* Denotes record

Rankings

Ohio State has earned national recognition for the quality of its programs and teaching. U.S. News & World Report has ranked Ohio State as one of the nation's top public institutions for more than a decade; in the 2021 Best Colleges rankings, Ohio State was No. 17 among public universities nationwide and was recognized in the Best Undergraduate Teaching and Most Innovative Schools categories. It also had 15 graduate programs ranked in the nation's top 10 and ranked No. 1 for online undergraduate education

Research funding*

For a second consecutive year, research expenditures, a measure of sponsored dollars received, were at an all-time high, \$968.3 million. Nearly \$540 million of that total was federally sponsored research and more than \$150 million was industry-sponsored research.

Digital Flagship

Created in collaboration with Apple, the Digital Flagship is a comprehensive, university-wide digital learning initiative that aims to integrate learning technology throughout the university experience — both inside and outside the classroom — and provide universal access to a common set of learning technologies. Since 2018, the initiative has provided 36,350 iPads to incoming first-year students and eligible transfer students. Additionally, more than 3,200 students, faculty, staff and alumni have enrolled in a Digital Flagship Swift coding certificate course since its launch in 2019. More than 6,300 students have participated in Digital Flagship programming since the program's inception.

Teaching excellence

Ohio State provides one of the most comprehensive teaching excellence programs in higher education, the Teaching Support Program, offered through the Drake Institute for Teaching and Learning. As of autumn semester 2020, more than 3,500 full-and part-time faculty have finished at least one component of the program, and 83% of full-time faculty in colleges that serve undergraduates have participated.

Innovative funding

Ohio State has generated more than \$2 billion through innovative funding initiatives to support efforts related to access, affordability and excellence. Initiatives include the Comprehensive Energy Management Project, which will improve energy efficiency on the Columbus campus by at least 25% over 10 years. The total value of the agreement, \$1.2 billion, includes a \$1 billion upfront payment and a \$150 million commitment to support academic priorities. It also includes \$50 million to create a university center for energy research and technology commercialization. Other innovative funding initiatives include contract extensions with Nike and Coca-Cola, and the leasing of the university's parking system.

Wexner Medical Center

For the 28th consecutive year, the Wexner Medical Center ranks among the nation's best hospitals. U.S. News & World Report, which compiles the rankings, also consistently ranks Ohio State as the top hospital in Columbus. The magazine's 2020-21 Best Hospitals list ranked nine specialties at WMC: ear, nose and throat; rehabilitation; diabetes and endocrinology; pulmonology and lung surgery; cancer; nephrology; neurology and neurosurgery; cardiology and heart surgery; and urology.



Enrollment

Total all communes			%Change [†]
Total, all campuses			
Undergraduate Graduate			
Post Bacc. Prof. (Columbus)			
·			
Total, Columbus			
Undergraduate	,		
New freshmen			
Columbus transfers			
Graduate	11,095	190 .	1.7%
Post Bacc. Professional	3,290	2 .	0.1%
Total, regional campuses	6.588 .	283 .	4.1%
• Lima			
Mansfield	1.012	66 .	6.1%
• Marion			
Newark			
• Wooster/ATI [‡]	547	47 .	7.9%
Enrollment by ethnicity, all campu	ses, all lev	rels	
African American			8.1%
Amer. Indian/Alaskan Native			
• Asian			
Hispanic/Latino			
Native Hawaiian/Pac. Islander	35	1	2.8%
Two or more races			
Total minority students	. 16,246* .	961 .	6.3%
• White	43,963	170 .	0.4%
International students	5,580	991.	15.1%
• Undergrad. Ohio residents • Undergrad. non-Ohio residents	42,288		
Grad. & prof. Ohio residents Grad. & prof. non-Ohio residents Grad. & prof. non-Ohio residents	8,672	143	1.6%

[†]From autumn semester 2019 *Record high [‡]Grad students working in Wooster are included in Columbus campus totals

■ Undergraduate enrollment, Columbus

College/School	NEVS§	Total	% Change of total
Arts & Sciences			
Business	,	,	
Continuing Education			
Dental Hygiene			
Educ. and Human Ecology			
Engineering, total			
• Engineering			
Architecture			
Exploration			
Food, Agri. and Env. Sci., total.		,	
Envir. and Nat. Resources			
• FAES			
Health and Rehab. Sciences			
Medicine			
Nursing			
Pharmacy			
Public Affairs			
Public Health			
Social Work			
Dual Enrollment			
Total	. 8,602.	46,984	0.4%

Graduate professional enrollment

•	Total	% Change [†]
Dentistry	469	2.2%
Law	575	5.6%
Medicine	819	1.6%
Optometry	267	0.8%
Pharmacy, Doctor of		
Veterinary Medicine	653	1.9%
Total		

[§]New first-year students; †From autumn semester 2019

■ Graduate enrollment, Columbus

(including students enrolled in graduate programs offered by professional schools)

College/School	Total	% Change [†]
Arts & Sciences	2,311	13.6%
Business	905	10.6%
Dentistry		
Educ. and Human Ecology		
Engineering, total	1,809	5.6%
Engineering	1,660	5.2%
Architecture	149	9.7%
Food, Agri. and Env. Sci., total	488	6.9%
• Envir. and Nat. Resources	118	4.4%
• FAES	370	10.0%
Health and Rehab. Sciences	395	7.0%
Interdisciplinary	1,051	39.2%
Law		
Medicine		
Nursing	1,032	1.9%
Optometry		
Pharmacy		
Public Affairs	223	18.6%
Public Health	310	5.8%
Social Work	888	14.4%
Veterinary Medicine		
Total	11,095	1. 7 %

[†]From autumn semester 2019

Note: 15 students were enrolled in graduate programs on the regional campuses.

Freshman profile, Columbus (2020-21)

Total applicants	
Number admitted	
Enrolled freshmen	,
Percent in top 10% of HS class	55%
Percent in top 25% of HS class	91%
ACT composite (middle 50%)	27–32
SAT combined (middle 50%)	1230–1390
Male / female ratio	49% / 51%
Minority students	2,086* (24.3% of class)
First generation	1,649 (19.2% of class)
Pell-grant recipients	1,412 (16.4% of class)
Ohio residents	6,113 (71.1% of class)
Domestic out-of-state students	2,101* (24.4% of class)
International students	

^{*} Record high

Enrollment by state, country

TOTAL UNIVERSITY

Top 10 states for enrollment, excluding Ohio

(Total / percent change from Autumn Semester 2019)

- 1. Illinois (1,565 / 3.0%); 2. New York (1,393 / 1.6%);
- 3. Pennsylvania (1,124 / 0.5%); 4. New Jersey (990 / 10.9%);
- 5. California (924 / 0.1%); 6. Michigan (691 / 0.3%);
- 7. Maryland (497 / 4.9%); 8. Texas (482 / 5.9%);
- 9. Florida (445 / 2.8%); 10. Virginia (408 / 1.5%)

Top 10 countries for enrollment, excluding U.S.

(Total / percent change from Autumn Semester 2019)

- 1. China (3,697 / -16.8%); 2. India (547 / -11.6%);
- 3. South Korea (264 / -12.0%); 4. Taiwan (94 / -8.7%);
- 5. Canada (84 / 7.7%); 6. Malaysia (69 / -44.4%);
- 7. Iran (54 / -10%); 8. Turkey (50 / -9.1%);
- 9. Saudi Arabia (44 / -10.2%); 10. Brazil (38 / -9.5%)

Distance education

Online programs

- No. of approved programs: 47, up 23.7% from 2018-19.
 - > 18 graduate
 - > 6 undergraduate
 - > 23 certificate
- Enrollments: 4,701, up 22.2% from 2018-19
- Unique students: 2,204, up 20.7% from 2018-19

Online General Education

- Online GE courses: 177, up 7.3% from 2018-19
- Online GE sections: 808, up 23.1% from 2018-19
- Online GE enrollments: 41,610, up 7.4% from 2018-19
- Unique students: 24,926, up 7% from 2018-19

COVID-19 response

When the pandemic forced the suspension of in-person courses in March 2020, the university assisted faculty in updating more than 12,000 course sections to virtual learning. Ohio State also launched a variety of resources to assist students, faculty and staff with the transition, and these resources have continued to provide support for the university community with the blend of in-person and online activities into the 2020-21 academic year:

- Keepteaching.osu.edu for faculty
- · Keeplearning.osu.edu for students
- Keepresearching.osu.edu for researchers
- · Keepworking.osu.edu for employees

These resources augment existing websites, such as the Drake Institute for Teaching and Learning, that have adapted to support the university community through the pandemic.

Costs for incoming freshmen, (2020-21)[§] COLUMBUS CAMPUS, Ohio resident, living on campus

Tuition and fees Room and board Books and supplies Miscellaneous/personal	\$13,066 \$1,082
COLUMBUS CAMPUS, non-Ohio resident, living of Total estimated cost	\$51,482 \$33,502 \$13,066 \$1,082
Note: New international undergraduate students are assess Fee of up to \$1,464 per term.	ed an International
REGIONAL CAMPUSES, Ohio resident, living on of Total estimated cost Total estimated cost Tuition and fees Room and board/living Books and supplies Miscellaneous/personal	\$23,430 \$8,236 \$9,424 \$1,082

off campus

Total estimated cost\$28.664

 Miscellaneous/personal\$5.522 §Amounts are for full-time enrollment (12-18 hours) for a two semester standard academic year.

Total estimated cost......\$46,248 • Tuition and fees\$30.220

REGIONAL CAMPUSES, non-Ohio resident, living on or

Note: The Ohio State Tuition Guarantee holds tuition, mandatory fees, housing and dining rates flat for four academic years for Ohio residents who are incoming first-year undergraduate students at each of Ohio State's campuses. Undergraduate tuition (instruction and general fees) increased 4.1% or \$434 for new first-year students in 2020-21 compared with the 2019-20 tuition guarantee cohort. Continuing undergraduate students did not see an increase.

Costs for graduate students, (2020-21)[§]

COLUMBUS CAMPUS, Ohio resident, living on or off campus

iotal estilliated cost	
Tuition and fees	\$12,424
Room and board/living	\$12,096
Books and supplies	
Miscellaneous/personal	\$5,922
OLUMBUS CAMPUS, non-Ohio resident, living	
Total actimated cost	¢E6 2/10

CC Total estimated cost\$56,240

• Tuition and fees\$37,140 Room and board/living\$12.096

Student debt

Total actimated cost

For graduating class of 2019-20, started as NFYS

- Percentage of undergraduate students graduating without debt.......53% (+3% from 2018-19)
- Average student loan debt per borrower\$27,133 (-0.4% from 2018-19)


Institutional aid awarded to students (Columbus)

	2019-20	2020-21 [‡]
Non-need-based	\$78.5 million	\$71.7 million
Need-based	\$127.8 million	\$132.2 million
Total	\$206.3 million	\$203.9 million

Institutional aid includes endowed scholarships, annual gifts and tuitionfunded grants, excluding athletic aid and tuition waivers.

‡Total institutional aid decreased in 2020-21 in part because of the increase in 100% online instruction for non-resident students due to COVID-19.

[§] Amounts are for full-time enrollment (8 hours or more) for a two-semester standard academic year. Tuition and fees for professional programs vary.



■ Research expenditures/awards (FY20)

TOTAL R&D EXPENDITURES	\$968.3 million
Federal R&D expenditures	\$539.4 million
Top 5 federal agencies National Institutes of Health	\$57.9 million \$38.5 million \$37.6 million \$27.7 million \$428.9 million \$150.2 million \$48.3 million
TOTAL RESEARCH AWARDS	
Federal awards Top 5 federal sponsors National Institutes of Health National Science Foundation Department of Defense Department of Agriculture Department of Energy Total industry awards State of Ohio Private agencies	\$254.9 million \$72.6 million \$44.4 million \$29.9 million \$26.1 million \$76.1 million \$24.7 million
Faculty recognition (2019-20) American Academy of Arts and Sciences of Amer. Assoc. for the Advancement of Science National Academy of Engineering members.	members23 ce, elected fellows174
National Academy of Medicine members. National Academy of Sciences members. National Academy of Inventors members	12 11

University employees, headcount (autumn 2020)

		% Change
Columbus	Total	in total†
43,343	45,407	7.4 %
2,558	2,827	0.4%
2,005	2,009	9.4%
104	105	7.0%
2,375	2,655	5.0%
22,242	23,134	1.0%
4,756	5,110	2.5%
9,303	9,567	28.1%
		Columbus Total 43,343 45,407 2,558 2,827 2,005 2,009 105 2,375 2,375 2,655 22,242 23,134 4,756 5,110 9,303 9,567

[†]From autumn semester 2019

Degrees granted

Total degrees granted (through Aug.	2020)799,667	
5-year snapshot (summer through spring terms)		
2019-20	18,097	
2018-19	17,145	
2017-18	16,798	
2016-17	16,752	
2015-16	15 952	

Percent of undergraduates graduating within four and six years of enrolling

	Within 4 years	Within 6 years
2020	68.7%	87.0%
2019	67.0%	85.8%
2018	64.6%	83.5%
2017	62.4%	82.5%
2016	58.9%	83.6%
2015	58.5%	83.1%
	•	

Current living alumni

U.S. and international583,000+

■ FY21 consolidated operating plan


The consolidated operating plan — that is, for the university, the Health System and OSU Physicians, Inc. (OSUP) — projects \$7.5 billion of sources and \$7 billion of uses. The university-only operating plan projects \$3.6 billion of sources and \$3.5 billion of uses.

PROJECTED CONSOLIDATED OPERATING PLAN

TOTAL COLIDORS

TOTAL SOURCES	FY21 Plan		
Tuition & fees (gross)	\$1.1 billion4.6%		
 Government appropriations 			
Grants & contracts			
Sales & Services University	\$354.2 million	27.9%	
• Sales & Services Health System	\$3.5 billion 8.6%		
 Sales & Services OSU Physicians 	\$537.5 million	11.3%	
• Current use gifts & endow dist	\$421.7 million	1.0%	
Interest income	\$48.2 million57.3%		
Other revenues	\$41.1 million4.1%		
Total sources	\$7.5 billion	0.2%	
TOTAL USES	FY21 Plan	% change [†]	
TOTAL USES Total personnel expense			
	\$4.1 billion	1.3%	
Total personnel expense	\$4.1 billion \$1.9 billion	1.3% 2.6%	
Total personnel expense • University only salary & benefits	\$4.1 billion \$1.9 billion \$1.6 billion	1.3% 2.6% 3.9%	
University only salary & benefits Health System salary & benefits OSUP salary & benefits	\$4.1 billion \$1.9 billion \$1.6 billion \$530.2 million	1.3% 2.6% 3.9% 9.4%	
University only salary & benefits Health System salary & benefits OSUP salary & benefits Total non-personnel expense	\$4.1 billion \$1.9 billion \$1.6 billion \$530.2 million \$2.9 billion	1.3% 2.6% 3.9% 9.4% 2.3%	
University only salary & benefits Health System salary & benefits OSUP salary & benefits Total non-personnel expense Student aid & fee authorizations	\$4.1 billion \$1.9 billion \$1.6 billion \$530.2 million \$2.9 billion \$544.0 million	1.3% 2.6% 3.9% 9.4% 2.3% 0.8%	
University only salary & benefits Health System salary & benefits OSUP salary & benefits Total non-personnel expense	\$4.1 billion \$1.9 billion \$1.6 billion \$1.6 billion \$530.2 million \$2.9 billion \$544.0 million \$2.2 billion	1.3% 2.6% 3.9% 9.4% 2.3% 0.8% 3.1%	

†From FY20



Student life highlights

- 1,400 student organizations are registered at the university.
- Students engage with the central Ohio community in a variety of ways, logging nearly 105,000 cumulative interactions annually.
 More than 80% of students engage in community service.
- 76% of students report being engaged in some sort of co-curricular activity.
- More than 5,000 students participate annually in BuckeyeThon Dance Marathon, which has raised \$11.5 million to fight pediatric cancer over the last 17 years.
- 71% of students report participating in an internship or work experience during their undergraduate career.
- Student Life employs more than 5,000 students each year.
- 19 Living Learning Communities are on campus, with focus areas that include global business, social advocacy, wellness and civic leadership.
- Student Life recreation facilities record 2.2 million annual visits.
- In a typical academic year, the Ohio Union welcomes more than 11,000 visitors per day and holds 20,000 events annually.
- In 2019, Ohio State launched a first-of-its-kind Esports Arena with 80 gaming computers, consoles and virtual-reality systems.
- 94% of students report having held conversations with other students whose values are very different than their own.
- More than 100 student organizations on campus focus on sustainability and environmental issues.

Ohio State historical timeline

Ohio Agricultural and Mechanical College established	1870
First classes	1873
First dorm opens (North Dorm, men only)	1874
First female faculty hired (Alice Williams, romance languages).	1875
Present name adopted; first graduating class (6 men)	1878
Alumni Association founded	1879
First woman graduates (Mary Frank Morrison)	1879
Hayes and Orton Halls completed	1883
First African-American trustee (Peter Clark)	1884
First master's degree (Annie W. Sabine)	1886
First doctoral degree (Clarence M. Weed)	1890
Ohio State football begins	
First African-American graduates (Sherman H. Guss)	1892
University organized into six colleges	1896
(Agriculture; Arts, Philosophy and Science; Engineering; Law;	
Pharmacy; and Veterinary Medicine)	
First intrn'l student graduates (William Lindo of Jamaica)	
Enrollment surpasses 1,000	
First women's dorm opens (Oxley Hall)	
First student union (now Hale Hall) opens	
Graduate School established	1912
Main Library (now Thompson Library) opens	1913
College of Medicine established	
School of Dentistry established	
WEAO (now WOSU) begins broadcasting	
Ohio Stadium completed	
First woman trustee (Alma Paterson)	1924
Script Ohio first performed	
First regional campuses open (Marion, Newark)	1957
Brutus Buckeye created	
Office of Minority Affairs established	1970
University Senate established	
Selective admissions policy approved	
Change from quarters back to semesters	
First person of color awarded Rhodes Scholarship (Ilhan Dahir)	
COVID-19 forces temporary suspension of in-person classes	2020



■ Notable Buckeyes*

- · Amy Acton, public health leader
- · Charles Bassett, astronaut
- George Bellows, artist
- · Lillian W. Burke, judge
- Dorothy Canfield Fisher, educational reformer
- · Milton Caniff, cartoonist
- Charles Csuri, father of digital art and computer animation
- Nancy Currie-Gregg, astronaut
- Walter Davis, vice admiral
- Max Fisher, businessman, philanthropist, presidential advisor
- Paul Flory, chemist and Nobel laureate
- William Fowler, astrophysicist and Nobel laureate
- · A. B. Graham, 4-H pioneer
- Frank Hale, civil rights crusader who fought to increase opportunities for minority students at Ohio State
- · Patricia Heaton, actress
- · Eileen Heckart, actress
- Charles Kettering, inventor
- John Kraus, radio astronomy pioneer
- Rattan Lal, soil scientist, Japan Prize and World Food Prize laureate

- Benjamin Lamme, pioneering inventor and chief engineer for Westinghouse
- Jerome Lawrence, author and playwright
- Robert Henry Lawrence, astronaut
- Curtis E. LeMay, general
- · Roy Lichtenstein, artist
- Yvette McGee Brown, Ohio Supreme Court justice
- Ralph Mershon, electrical engineer and inventor
- William Myers, medical biophysicist and nuclear medicine pioneer
- · Jack Nicklaus, golfer
- Richard Olsen, creator of feline leukemia vaccine
- Jesse Owens, Olympian
- · William Pickard, entrepreneur
- Frank Stanton, TV executive
- Lonnie Thompson and Ellen Mosley-Thompson, glaciologists
- · James Thurber, author
- Leslie Wexner, chairman and CEO of L Brands, philanthropist
- Robert Zollinger, giant of American surgery

^{*}List is based on attendance, not necessarily graduation.



Index

Α

affordability 13 Afford. Learning Exchange (ALX) 13 alumni 26 Arts District 11

D

Board of Trustees 9 Buckeye Opportunity Program 13 BuckeyeThon 29 budget, university 27

С

campuses 11
capital planning 11
CARES Act 7
CarmenBooks 13
Comp. Energy Management Project 15
cost of attendance 22-23
COVID-19 7, 21

D

degree progams 9 degrees granted 26 Digital Flagship 14 distance education 21 diversity 10 Drake Inst. for Teach. & Learning 15, 21

E

economic impact 9
employees, by area 26
Energy Advcmnt. and Innovation Ctr 11
enrollment 10, 17, 18, 19, 20
by state, country 20
graduate, Columbus 19
graduate professional 18
undergraduate, Columbus 18

F

faculty 26 faculty recognition 25 financial aid 13 first-year retention 10 freshman class 10, 20 G

graduation rates 10, 26

П

innovative funding 15 institutional aid 23 Interdisciplinary Health Sciences Ctr 11 Interdisciplinary Research Facility 11 iPads 14

L.

leadership 9

М

majors 9

N

notable Buckeyes 32

0

online programs 21

Р

President's Afford. Grant program 13

R

rankings 14, 15 research funding 14, 25

S

Safe and Healthy Buckeyes 7 student debt 23 student life 29

Т

teaching excellence 15 textbook affordability 13 timeline 30 Together as Buckeyes 7 tuition and fees 13 tuition guarantee 13

W

West Campus Innovation District 11 Wexner Medical Center 9, 11, 15



OFFICE OF ACADEMIC AFFAIRS

Printed November 2020

Please report revisions to Tom Rinderle rinderle.4@osu.edu